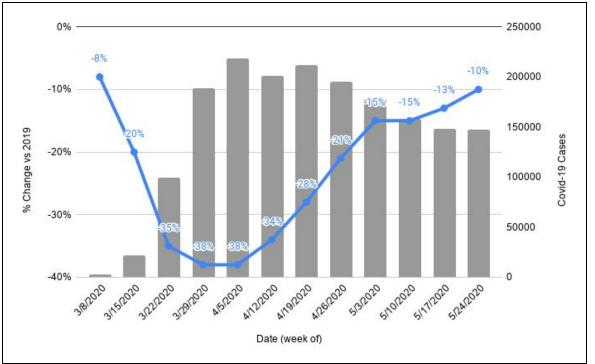
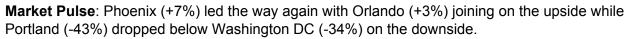
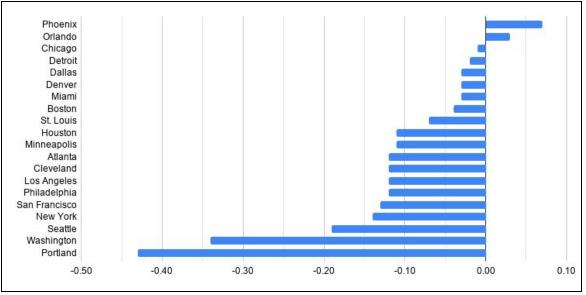
## The Pulse of the Aftermarket

A White Paper Series by Aftermarket Analytics and Full Throttle Technologies

**National Pulse**: Despite the Memorial Day holiday and protests erupting nationwide, National RO was down only -10% beating our forecast (-11%) by a nose. New Covid-19 cases stayed below 150k for the second week in a row. Our forecast for next week is -11% versus 2019.







For more information, please contact us:

Shawn Wills, Dir. National Accounts, Email: <u>shawn.wills@aftermarketanalytics.com</u> Cell: <u>303-956-2848</u> Richard Bernstein, VP Business Development, Email: <u>rbernstein@throttlefull.com</u> Cell: <u>847-707-8450</u>

## Forecast

Market level forecasts were less accurate than last week. Our worst miss was Portland where we forecast -18% but activity plummeted to -43%! Ouch. We hit the mark in Philadelphia and missed by only 1% in Minneapolis, Seattle, St. Louis, and Washington DC. Forecast error as measured by mean absolute deviation (MAD) was 5.3%, worse than last week but slightly better than 2 weeks prior. Temperatures are warming this week with Dallas, Houston and St. Louis expecting high temps in the 90s while Phoenix will again hit a scorching 110.

	Week of May 24			_	Week of May 31	
Market	Actual	Forecast	Error		Forecast	Weather
Atlanta	-0.12	-0.10	-0.02		-0.13	86/67 TStrms
Boston	-0.04	-0.10	+0.06		-0.08	81/62 Fair
Chicago	-0.01	-0.14	+0.13		-0.05	76/64 TStrms
Cleveland	-0.12	-0.08	-0.04		-0.11	78/64 TStrms
Dallas	-0.03	-0.10	+0.07		-0.06	95/75 Sunny
Denver	-0.03	-0.07	+0.04		-0.04	89/61 Sunny
Detroit	-0.02	-0.08	+0.06		-0.04	84/62 TStrms
Houston	-0.11	-0.08	-0.03		-0.12	91/74 Cloudy
Los Angeles	-0.12	-0.08	-0.04		-0.14	80/62 Sunny
Miami	-0.03	-0.06	+0.03		-0.05	83/78 TStrms
Minneapolis	-0.11	-0.10	-0.01		-0.15	87/63 Fair
New York	-0.14	-0.12	-0.02		-0.14	85/68 Cloudy
Orlando	0.03	-0.06	+0.09		-0.01	82/73 TStrms
Philadelphia	-0.12	-0.12	0.00		-0.12	89/68 TStrms
Phoenix	0.07	0.01	+0.06		0.04	110/83 Sunny
Portland	-0.43	-0.18	-0.25		-0.34	75/52 Cloudy
San Francisco	-0.13	-0.21	+0.08		-0.16	67/53 Sunny
Seattle	-0.19	-0.18	-0.01		-0.20	68/51 Cloudy
St. Louis	-0.07	-0.08	+0.01		-0.06	90/70 TStrms
Washington	-0.34	-0.35	+0.01		-0.33	88/70 TStrms
US	-0.10	-0.11	+0.01		-0.11	-
MAD			0.053			

All forecasts are in terms of percent change (-0.11 = -11%) from the same week in 2019.

For more information, please contact us:

Shawn Wills, Dir. National Accounts, Email: <u>shawn.wills@aftermarketanalytics.com</u> Cell: <u>303-956-2848</u> Richard Bernstein, VP Business Development, Email: <u>rbernstein@throttlefull.com</u> Cell: <u>847-707-8450</u>